# kirei

# SYNC TILES

#### Acoustic Tiles

Get ready to sync up with Sync Tiles. You'll find just the right look and sound for any space with Sync's 7 modular acoustic tiles in more than 30 rich and versatile colorways. Sync gives you the freedom to design a near endless array of patterns, all with a simple spec you can feel good about from the first sketch through installation. Whether you want to build out a feature wall or create unity across rooms, Sync delivers trusted acoustic absorption with every unique design.

## Specs

Style	Standard (LxH)	Thickness	Weight	SF/Tile
11.5 x 11.5 Tile	11.5" x 11.5"	0.47" 0.94"	0.25 lbs 0.5 lbs	0.92
11.5 x 23 Tile	11.5" x 23"	0.47" 0.94"	0.5 lbs 1.0 lbs	1.84
11.5 x 46 Tile	11.5" x 46"	0.47 <i>"</i> 0.94"	1 lbs 2 lbs	3.67
23 x 23 Tile	23" x 23"	0.47" 0.94"	1 lbs 2 lbs	3.67
23 x 46 Tile	23" x 46"	0.47 <i>"</i> 0.94"	2 lbs 4 lbs	7.35
46 x 46 Tile	46" x 46"	0.47 <i>"</i> 0.94"	4 lbs 8 lbs	14.69
46 x 92 Tile	46" x 92"	0.47" 0.94"	8 lbs 16 lbs	29.39

All specs refer to singular products and not multiples unless specified. Custom options available upon request. Due to the nature of the material, cutting and fabrication process, minor dimensional variances may occur.

# Specs

Designer	Kirei	Red List
Material	100% PET (60% post-consumer recycled)	Free Declare.
Fire Rating	ASTM E84 Class A	
Custom Options	Available upon request	hpdc
Lead Time	*4-6 weeks	WELL
VOC Emissions	CDPH (CA 01350) Compliant TVOC: <0.5 mg/m3	WILL DOUBLE
*Actual lead times are determ	nined when the project goes into production and can change based	a succession of the second

\*Actual lead times are determined when the project goes into production and can change based on production schedule and all quantities, color and thicknesses being in stock at time of order. See <u>Kirei's Product Lead Time Disclosure</u> for more information.



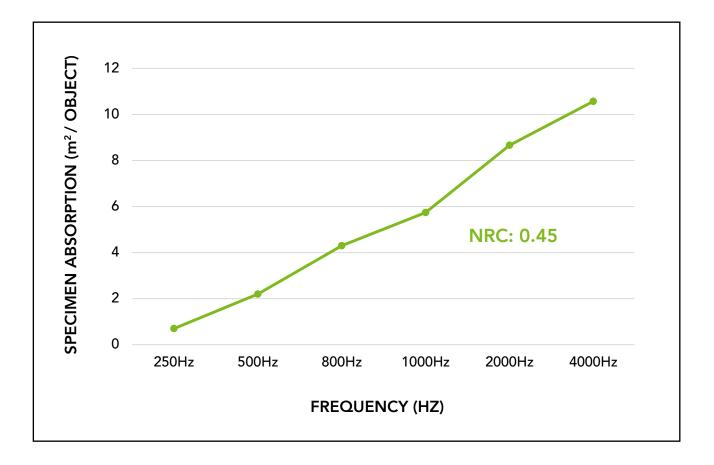


#### **Acoustic Data**

#### Sound Absorption for 12mm

NRC	4000Hz	2000Hz	1000Hz	800Hz	500Hz	250Hz	Frequency
0.45 (no air gap)	10.57	8.66	5.74	4.30	2.20	0.70	m²/Object
0.60 (20mm air gap)	9.97	9.97	8.56	7.35	4.33	1.51	m²/Object (20mm air gap)
0.75 (50mm air gap)	10.07	9.67	10.07	9.87	7.35	3.32	m²/Object (50mm air gap)
0.90 (1" fiberglass)	7.10	6.47	6.58	6.66	6.78	4.33	m²/Object (1″ fiberglass)
1.00 (2" fiberglass)	6.80	6.60	6.49	7.03	7.35	6.56	m²/Object (2″ fiberglass)
	7.10	6.47	6.58	6.66	6.78	4.33	(50mm air gap) m²/Object (1" fiberglass) m²/Object

Acoustic data is measured in Sabins per 12mm PET.

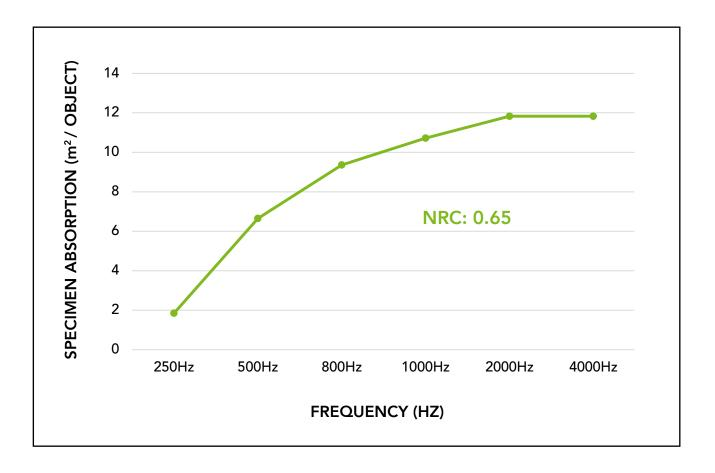


#### **Acoustic Data**

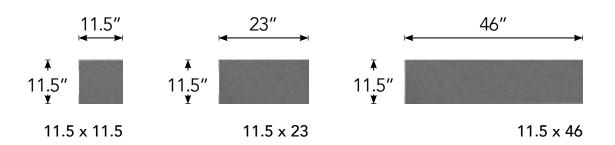
#### Sound Absorption for 24mm

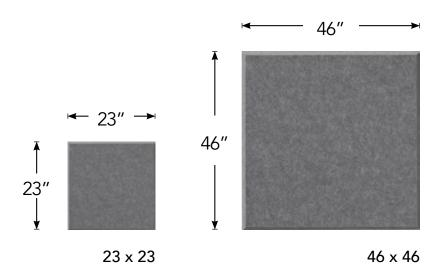
Frequency	250Hz	500Hz	800Hz	1000Hz	2000Hz	4000Hz	NRC
m²/Object	1.85	6.65	9.36	10.72	11.83	11.83	0.65 (no air gap)
m²/Object (20mm air gap)	2.59	8.13	11.33	12.57	12.57	12.20	0.75 (20mm air gap)
m²/Object (50mm air gap)	4.93	10.96	13.18	13.06	11.70	11.95	<b>0.85</b> (50mm air gap)
m²/Object (2″ fiberglass)	6.97	7.77	7.35	6.97	6.88	7.01	1.05 (2″ fiberglass)

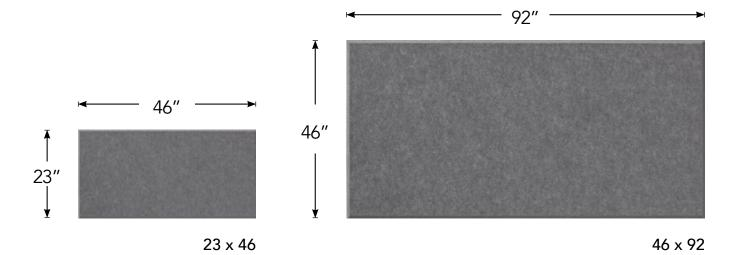
Acoustic data is measured in Sabins per 24mm PET.



#### **Product Dimensions**







kirei

#### **Available Colors**



Cayenne 029 12mm



**Vanilla** 028 12mm | 24mm



**Cream** 048 12mm | 24mm



**Mint** 038 12mm



**Duck Egg** 037 12mm



**Orchid** 011 12mm | 24mm



**Wine** 009 12mm | 24mm



**Dusk** 032 12mm



12mm | 24mm



**Sage** 042 12mm | 24mm



**Pacific** 045 12mm | 24mm



**Navy** 019 12mm | 24mm



**Rouge** 007 12mm



**Blush** 030 12mm | 24mm



**Mushroom** 026 12mm | 24mm



**Pebble** 022 12mm | 24mm



Lime Splice 020 12mm



Coronet 046 12mm



Mandarin 013 12mm



**Ochre** 004 12mm | 24mm



**Frost** 001 12mm | 24mm



**Slate** 025 12mm | 24mm



**Pistachio** 041 12mm



12mm

6



**Cinnamon** 006 12mm | 24mm



Sunshine 003 12mm



**Grey** 023 12mm | 24mm



**Black** 035 12mm | 24mm



**Olive** 021 12mm | 24mm



**Ivy** 015 12mm | 24mm




**Nutmeg** 047 12mm



**Butter** 002 12mm



**Smoke** 024 12mm



**Onyx** 036 12mm | 24mm



Vineyard 017 12mm

Color variation between dye lots is a natural characteristic of recycled PET felt due to the manufacturing process. Slight differences between samples and finished product may occur.

# Installation

When mounting, use standard construction adhesives (e.g. Liquid Nails/Titebond - NOT PVA glue). Clean and prepare surface per adhesive guidelines. Spread adhesive evenly on panel back, leaving 2" space at edges. Adhere to wall surface, providing bracing to hold material against surface per adhesive open time/instructions. For more information, see the <u>Sync Tiles Installation Guide</u>.

#### **Custom Printing with Kirei Ink**

Sync Tiles can be custom printed in house with Kirei Ink. We would love to work with you to print your own custom color, pattern, graphic or material. Reach out and our team will be ready to assist!

<u>Please note</u>: Kirei requires written permission from the copyright holder in order to reproduce any copyrighted work. Professional photographs cannot be reproduced without written permission from the photographer.



Product shown: Sync Tiles in Navy with Kirei Ink flood printing in Pantone 5425



Product shown: Sync Tiles in Sunshine and Slate



Product shown: Sync Tiles in Navy



Product shown: Sync Tiles in Sunshine



Product shown: Sync Tiles in Slate

kirei

Learn more and request your free sample: 619.236.9924 | <u>sales@kireiusa.com</u> <u>kireiusa.com</u>