

Specs

Style	Standard (LxH)	Width	Weight	LF/Unit
40" Baffle	40" x 10"	3"	4.2 lbs	3.3
48" Baffle	48" x 10"	3"	4.8 lbs	4
72" Baffle	72" x 10"	3"	7.1 lbs	6
96" Baffle	96" x 10"	3"	9.5 lbs	8

All specs refer to singular products and not multiples unless specified. Due to the nature of the material, cutting and fabrication process, minor dimensional variances may occur. O Baffles have 150 in³ per foot of airspace. This can vary based on cores and hardware locations in the baffle.

Kirei					
12mm					
100% PET (60% post-consumer recycled content)					
ASTM E84 Class A					
Available upon request					
*4-6 weeks (1-100 baffles) *6-8 weeks (150-200 baffles) For larger quantities, lead times determined per order					
CDPH (CA 01350) Compliant TVOC: <0.5 mg/m3					

^{*}Actual lead times are determined when the project goes into production and can change based on production schedule and all quantities, color and thicknesses being in stock at time of order. See Kirei's Product Lead Time Disclosure for more information.









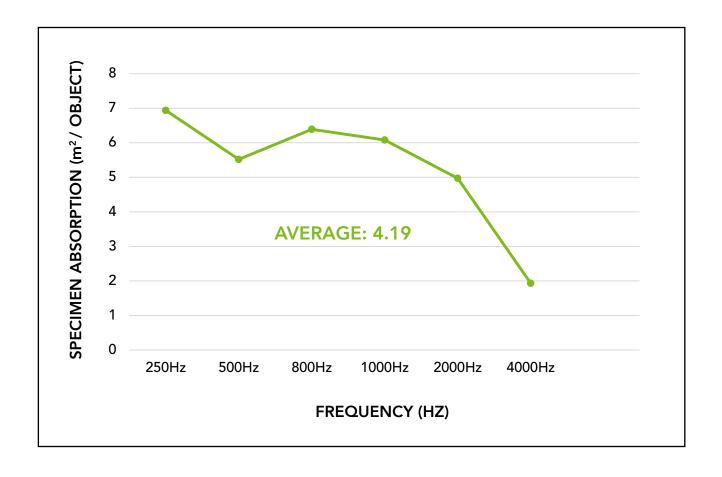


Acoustic Data

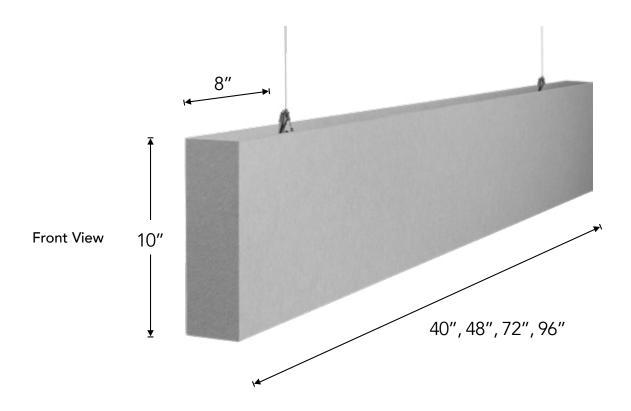
Sound Absorption

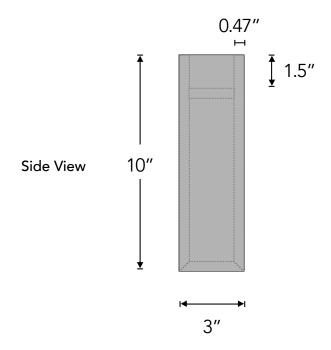
Frequency	250Hz	500Hz	800Hz	1000Hz	2000Hz	4000Hz	Average
m²/Object	6.94	5.52	6.39	6.08	4.97	1.93	4.19

Acoustic data is measured in Sabins per O Baffle at 12" spacing.



Product Dimensions





Available Colors




Color variation between dye lots is a natural characteristic of recycled PET felt due to the manufacturing process. Slight differences between samples and finished product may occur.

Installation

O Baffles have two attachment points with a ¼"-20 female thread and come with your choice of eyebolts or ¼"-20 male threaded screw hardware. To install O Baffles, attach the specified ceiling mounting hardware and suspension cable/chain/rod/etc. with the appropriate connector at the bottom end. Once the ceiling hardware is installed, attach the connector to the supplied attachment hardware on the O Baffle. For instructions on how to install baffles in a variety of ways, see the O Baffles Installation Guide.

Note: Kirei does not provide ceiling mounting hardware or cable/chain/rod.



Eyebolt Mounting Hardware


Custom Printing with Kirei Ink

O Baffles can be custom printed in house with Kirei Ink. We would love to work with you to print your own custom color, pattern, graphic or material. Reach out and our team will be ready to assist!

<u>Please note</u>: Kirei requires written permission from the copyright holder in order to reproduce any copyrighted work. Professional photographs cannot be reproduced without written permission from the photographer.



Product shown: O Baffles in Vanilla



Product shown: O Baffles in Vanilla



Product shown: O Baffles in Duck Egg

kirei

Learn more and request your free sample:

619.236.9924 | sales@kireiusa.com kireiusa.com